

The self-tapping metal fixing for gypsum plasterboard and gypsum fibreboard







BUILDING MATERIALS

- Gypsum fibreboard
- Gypsum plasterboard

ADVANTAGES

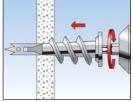
- Due to its material properties, the GKM can be used in gypsum plasterboard and gypsum fibreboard, and can be used with the most wide-ranging screws, hooks and eye screws. This allows for a broad range of applications.
- The sharp, self-tapping thread enables a secure, positive fit fixing. This achieves a high load-bearing capacity.
- The cross-drive recess means that a standard screwdriver or bit can be used. No special setting tool is required.
- The short fixing length means that only a small amount of space is required behind the board. As a result, the GKM can also be used in the case of unknown board thickness and cavity depth.

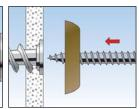
APPLICATIONS

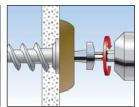
- Pictures
- Lighting
- Electrical installations
- Fitting accessories

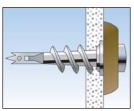
FUNCTIONING

- The GKM is suitable for pre-positioned installation.
- The self-tapping metal fixing GKM taps itself into the plasterboard with a positive fit.
- Flush installation in the board building material. Overtightening the fixing should be avoided. Therefore, the installation torque should be limited when using a battery operated screwdriver.
- Adapted for wood, self-tapping and chipboard screws of 4.0 to 5.0 mm diameter.
- Pre-drill with a Ø 8 mm drill bit when using gypsum fibreboard and double-planked gypsum plasterboard.
- Not suitable for tiled plasterboard.







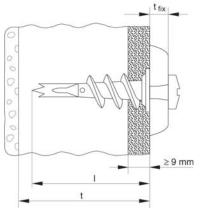




TECHNICAL DATA



Plasterboard fixing metal **GKM**



		Anchor length	Min. thickness to	Max. fixture thick-	Screw	Drive	Sales unit
			first supporting layer	ness			
		1	t	t fix	d _S x l _S		
Item	ArtNo.	[mm]	[mm]	[mm]	[mm]		[pcs]
GKM	024556	31	35	_	4,0 - 5,0 x Ls	-	100
GKM 12	040432 1)	31	35	12	4,5 x 35	PZ2	100
GKM 27	040434 2)	31	35	27	4,5 x 50	PZ2	100

¹⁾ Supplied with plasterboard screws panhead.

LOADS

Plasterboard fixing metal GKM

Highest recommended loads¹⁾ for a single anchor.

The given loads are valid for chipboard screws with the specified diameter.

Туре			GKM				
Chipboard screw	Ø	[mm]	4,0 - 5,0				
Recommended loads in the respective base material F _{rec} ²⁾							
Gypsum plasterboard	9,5 mm	[kN]	0,07				
Gypsum plasterboard	12,5 mm	[kN]	0,08				
Gypsum plasterboard	2 x 12,5 mm	[kN]	0,11				

¹⁾ Required safety factors are considered.

 $^{2) \} Supplied \ with \ plaster board \ screws \ countersunk \ head.$

 $^{^{2)}}$ Valid for tensile load, shear load and oblique load under any angle.